OUR XRT 4X2S TURN WORK INTO PLAY.

LD Light-duty

Electric

Forward Speed

Load Bed Size

Payload Capacity

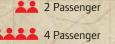
Vehicle Capacity

ROPS (Roll-Over Protective Structure)

IntelliTach™ Attachment System

See how our standard features stack up.





MD Medium-Duty

HD Heavy-Duty

4X2 Rear-wheel Drive

4X4 All-wheel Drive





Up to 17 mph (27 kph)

300 lb (136 kg)

800 lb (363 kg)

NA

NA

with a 300 lb (136 kg) capacity.

• It's the ideal compact UTV for woman. • Has a dent- and chemical-resistant, molded plastic tiltina bed box We have a vehicle just right for you.

3.3 hp (2.5 kW) continuous / 13 hp (9.7 kW) intermitt
NA
NA NA
48-volt DC, reduced-speed reverse
Self-adjusting rack and pinion
Tapered mono-leaf springs with dual hydraulic shock
Tapered mono-leaf springs with dual hydraulic shock
Dual rear wheel self-adjusting with cast-iron drums, single pedal and automatic-release park brake
Twin I-beam welded aluminum
20 x 10 - 8 in (508 x 254 - 203 mm) tubeless, four-ply r
Low-battery warning indicator
Yes
100 x 45 x 47 in (255 x 114 x 119 cm)
67 in (171 cm)
5 in (13 cm)
Front 35 in (88 cm) / Rear 39 in (98 cm)
874 lb (396 kg)







- over obstacles easier than ever. • Leaf spring suspension with dual hydraulic shocks (front and rear)
- delivers a smooth ride. Dash pocket, cup holders and sport steering wheel add to your
- 14.0 hp (10.3 kW) rated, 404 cc, Subaru, with EFI

(
3600 RPM per SAE J1940	NA
NA	NA
12-volt 500 CCA 105 min Reserve	48-volt DC, reduced-speed reverse
Self-adjusting rack and pinion	Self-adjusting rack and pinion
Tapered mono-leaf springs with dual hydraulic shocks	Tapered mono-leaf springs with dual hydraulic shocks
Tapered mono-leaf springs with dual hydraulic shocks	Tapered mono-leaf springs with dual hydraulic shocks
Dual rear wheel self-adjusting with cast-iron drums, single brake pedal and automatic-release park brake	Dual rear wheel self-adjusting with cast-iron drums, single brake pedal and automatic-release park brake
Twin I-beam welded aluminum	Twin I-beam welded aluminum
20 x 10 - 8 in (508 x 254 - 203 mm) tubeless, four-ply rated	22 x 11 – 10 in (559 x 279 - 254 mm) tubeless, six-ply rated
Fuel gauge / Hour meter / Low oil warning light	Low-battery warning indicator

pedal and automatic-release park brake
Twin I-beam welded aluminum
20 x 10 - 8 in (508 x 254 - 203 mm) tubeless, four-ply rated
Fuel gauge / Hour meter / Low oil warning light
Yes
100 x 45 x 47 in (255 x 114 x 119 cm)
67 in (171 cm)
5 in (13 cm)
Front 35 in (88 cm) / Rear 39 in (98 cm)
781 lb (354 kg)
15-17 mph (24-27 km/h)
NA NA
300 lb (136 kg)
800 lb (363 kg)
2
4.6 gal (17.4 L) with Electronic Fuel Injection (EFI)
NA





Want a compact UTV for camping, hunting or cruising your land or Choose between a fixed aluminum cargo box or a fold-down the beach? Drive the XRT850. It has more ground clearance and larger tires than the XRT800, so it performs well on a bit rougher

 Rustproof AlumiCore™ aircraft-arade aluminum frame is corrosion-resistant and gives you the highest return on investment.

terrain and on the beach.

3.3 hp (2.5 kW) continuous / 13 hp (9.7 kW) intermittent

110 x 51 x 52 in (280 x 129 x 132 cm)

67 in (171 cm)

6.3 in (16 cm)

Front 39 in (100 cm) / Rear 41 in (104 cm)

1022 lb (464 kg)

Up to 16 mph (26 kph)

150 lb (68 kg)

800 lb (363 kg)

2 / 4 with rear-facing seat

NA

rear-facing, two-passenger seat that converts into a cargo bed. A deluxe brushquard and rear differential quard offer additional vehicle

• Small enough to fit into the back of a pickup truck, so it stores conveniently in an overcrowded garage.

14.0 hp (10.3 kW) rated, 404 cc, Subaru, with EFI 3600 RPM per SAE J1940 12-volt 500 CCA 105 min Reserve

Self-adjusting rack and pinion Tapered mono-leaf springs with dual hydraulic shocks Tapered mono-leaf springs with dual hydraulic shocks Dual rear wheel self-adjusting with cast-iron drums, single brake pedal and automatic-release park brake

Twin I-beam welded aluminum

110 x 51 x 52 in (280 x 129 x 132 cm)

67 in (171 cm)

6.3 in (16 cm)

Front 39 in (100 cm) / Rear 41 in (104 cm)

938 lb (425 kg)

15-17 mph (24-27 km/h)

NA

150 lb (68 kg)

800 lb (363 kg)

2 / 4 with rear-facing seat

4.6 gal (17.4 L) with Electronic Fuel Injection (EFI)

Tubeless 4-ply all-terrain or mud; 22 x 11 – 10 in (559 x 279 - 254 mm) tubeless, six-ply rated 25 x 9 - 12 in (635 x 229 - 305 mm) Fuel gauge / Hour meter / Low oil warning light

Fuel gauge / Hour meter / Low oil warning light 105 x 55 x 73 in (267 x 140 x 185 cm) 70 in (177 cm) 9 in (23 cm) under Transaxle Front 44 in (112 cm) / Rear 45 in (114 cm) 1200 lb (544 kg) Up to 25 mph (40 kph) 34 x 47 x 10 in (86 x 119 x 25 cm) 425 lb (193 kg)

Need a rugged yet affordable UTV for work and play? Slide into ar

XRT950. You'll get full-sized features, performance and comfort for a

mid-sized price. This workhorse features 9 in (23 cm) of clearance, so it

4-point Roll Over Protection System with retractable seat belts provides

• 425 lb (193 kg) bed capacity tilt bed box with flip-down tailgate and

13 hp (10.3 kW) Vanguard HSE 480cc V-Twin gas engine

3600 per SAE J1940/1995 Rear auto-locking differential

12-volt, 500 cca

Ackerman geometry — Self-adjusting rack and pinion

MacPherson Strut

Exclusive heavy-duty, semi-independent 4-link

4-wheel hydraulic disc brakes

Box tube steel frame

slam latch provides easy loading or unloading of cargo.

can take you into the woods, around the marina and on to the beach.

925 lb (420 kg) Gasoline, 5.2 gal (19.7 L) external fuel fill

4-point certified system with retractable seat belts



Compact UTVs with potent EFI engines

XRT™ 800 and XRT™ 850 utility vehicles feature powerful engines with electronic fuel injection (EFI).

In independent testing, they outperformed their top three competitors in acceleration, hill-climbing ability and fuel economy.* They also:

- · Increase reliability and life span.
- · Start easier, even in frigid weather.
- Reduce maintenance costs and emissions.
- Automatically compensate for altitude.
- Carry a best-in-class three-year limited warranty.

*All performance testing was performed December 2013 by independent agency ATS, Marietta Georgia. For charts [1] and [2], vehicles were tested with driver plus cargo — 650 lb (294.8 kg) total weight — on rolling hills. Fuel cost were based on 5,000 miles per year, and fuel cost of \$3.50 per gallon. For chart [3], vehicles were tested with driver plus cargo 1200 lb (544.3 kg) on a 15-17% grade. Your results may vary.



XRT utility vehicles forego speed for brute strength and safety. They feature:

- Rustproof corrosion-resistant aluminum frames.
- IntelliTrak[™] automatic all-wheel drive systems. No buttons or
- Suspension systems designed for work, not just play.
- IntelliTach™ hydraulic attachment system with three quick-change
- · Available in compact, medium and full-size models. Gas, electric or diesel. 4x2s and 4x4s. Two- and four-passenger models.
- Roll-Over Protection Structure on



to 3/4-ton vehicle rated capacity



©2013 Club Car LLC. Club Car believes the information and specifications in this pi about the availability of options and verify that the vehicle you ordered includes tequipment you ordered. There are no warranties, expressed or implied, contain



Ingersoll Rand (NYSE:IR) advances the quality of life by creating comfortable, together to enhance the quality and comfort of air in homes and buildings; transport and protect food and perishables; and increase industrial productivity and efficiency. We are a global business committed to a world of sustainable















LD Light-duty

MD Medium-Duty


HD Heavy-Duty

4X2 Rear-wheel Drive


4X4 All-wheel Drive



Electric









We have a vehicle just right for you. See how our standard features stack up.

Drive System **Electrical System** Steering Front Suspension **Rear Suspension**

Dash Instrumentation Halogen Headlights Overall L x W x H Wheelbase

Ground Clearance Tire Tread Weight

Forward Speed Load Bed Size

Payload Capacity **Vehicle Capacity**

Seating

ROPS (Roll-Over Protective Structure)

IntelliTach™ Attachment System











MD-HD 4X4 A &

A superior value, the XRT950 boasts a smooth, powerful 480cc Vanguard™ V-twin engine and is the only vehicle in its class with a 4-link semi-independent rear suspension.

- 4-wheel IntelliTrak® drive system eliminates the need to shift gears.
- 4-point Roll Over Protection System provides added safety.

• Tilt bed box with slam latch tailgate provides ease of operation when loading or unloading cargo.

13 hp (10.3 kW) Vanguard HSE 480cc V-Twin gas engine 3600 per SAE J1940/1995 4x4, IntelliTrak[™] front and rear auto-locking differentials 12-volt, 500 cca

Ackerman geometry — Self-adjusting rack and pinion MacPherson Strut

Exclusive heavy-duty, semi-independent 4-link 4-wheel hydraulic disc brakes

Box tube steel frame Tubeless 4-ply all-terrain or mud: Front 25 x 9 – 12 in (635 x 229 305 mm): Rear 25 x 11 – 12 in (635 x 279 – 305 mm)

Fuel gauge / Hour meter / Low oil warning light

105 x 55 x 73 in (267 x 140 x 185 cm) 70 in (177 cm)

9 in (23 cm) under Transaxle Front 44 in (112 cm) / Rear 45 in (114 cm)

1210 lb (549 kg) Up to 25 mph (40 kph) 34 x 47 x 10 in (86 x 119 x 25 cm) 425 lb (193 kg) 925 lb (420 kg)

Gasoline, 5.2 gal (19.7 L) external fuel fill 4-point certified system with retractable seat belts

950ex

With plenty of creature comforts and passenger room, the XRT950 EX is the ideal choice for both transportation and work applications. It has the same great features as the XRT950 plus:

- Sealed CVT covers
- Cab enclosure Tube bumper
- 2 in (51 cm) receiver hitch

13 hp (10.3 kW) Vanguard HSE 480cc V-Twin gas engine 3600 per SAE J1940/1995 4x4, IntelliTrak™ front and rear auto-locking differentials 12-volt, 500 cca

Ackerman geometry — Self-adjusting rack and pinion MacPherson Strut

Exclusive heavy-duty, semi-independent 4-link 4-wheel hydraulic disc brakes

Box tube steel frame Tubeless 4-ply all-terrain or mud: Front $25 \times 9 - 12$ in $(635 \times 229 - 12)$ 305 mm): Rear 25 x 11 – 12 in (635 x 279 – 305 mm) Fuel gauge / Hour meter / Low oil warning light

105 x 55 x 73 in (267 x 140 x 185 cm) 70 in (177 cm)

9 in (23 cm) under Transaxle Front 44 in (112 cm) / Rear 45 in (114 cm) 1275 lb (578 kg)

Up to 25 mph (40 kph) 34 x 47 x 10 in (86 x 119 x 25 cm)

> 425 lb (193 kg) 925 lb (420 kg)

Gasoline, 5.2 gal (19.7 L) external fuel fill 4-point certified system with retractable seat belts

MD-HD 4X4 A 6

Built from the ground up to withstand the punishment of grueling terrain. From its lightweight, aircraft-grade aluminum frame to 4-wheel, hydraulic disc brakes, the XRT1550 thrives in even the toughest conditions, putting confidence and quality in the palm of

> • Ditch the full-size pickup. Select from five 4x4 gas or diesel models with 1/2-ton bed capacity.

HD 4X4 🛕 👌 🞎

20.1 hp (15 kW) 675cc air-cooled Kawasaki 3400 per SAE J1349 4x4. IntelliTrak™ Full-time Automatic

12-volt, 500 cca Ackerman geometry — Self-adjusting rack and pinion Independent double A-arms with coil-over shocks

> Heavy-duty, exclusive 4-link 4-wheel hydraulic disc

Rustproof, automotive-style aluminum box frame Standard Mud (MT) 25 x 11 – 12 in (635 x 279 – 305 mm) Optional All-terrain (AT) 25 x 10.5 – 12 in (635 x 267 – 305 mm) Fuel/hour gauge, low oil warning light

122 x 59 x 82 in (310 x 149 x 209 cm)

82 in (207 cm) 8 in (21 cm) Front and Rear 49 in (124 cm)

1450 lb (658 kg) Up to 25 mph (40 kph)

48 x 50 x 11 in (122 x 127 x 28 cm) 800 lb (363 kg) / 1050 lb (476 kg) Upgrade

1200 lb (544 kg) / 1450 lb (658 kg) Upgrade

Gasoline, 6.5 gal (24.6 L) external fuel fill 4-point certified system with retractable seat belts HD 4X4 📥 🐧 🚢

• IntelliTrak® automatic all-wheel-drive system eliminates the need to shift gears or push buttons. 4-Link semi-independent rear suspension offers a smooth ride, better

1550

- ground clearance and improved durability.
- Rustproof AlumiCore™ aircraft-grade aluminum frame is corrosion-resistant, and gives you the highest return on investment.

20 hp (15 kW) 719cc, liquid-cooled Kubota 3600 rpm per SAE J1995 4x4. IntelliTrak™ Full-time Automatic 12-volt, 500 cca

Ackerman geometry — Self-adjusting rack and pinion Independent double A-arms with coil-over shocks Heavy-duty, exclusive 4-link

4-wheel hydraulic disc Rustproof, automotive-style aluminum box frame

Standard Mud (MT) 25 x 11 - 12 in (635 x 279 - 305 mm) Optional All-terrain (AT) 25 x 10.5 – 12 in (635 x 267 – 305 mm) Fuel/hour gauge, low oil and coolant high temperature warning lights

122 x 59 x 82 in (310 x 149 x 209 cm)

82 in (207 cm) 8 in (21 cm) Front and Rear 49 in (124 cm) 1450 lb (658 kg) Up to 25 mph (40 kph) 48 x 50 x 11 in (122 x 127 x 28 cm)

800 lb (363 kg) / 1050 lb (476 kg) Upgrade 1200 lb (544 kg) / 1450 lb (658 kg) Upgrade

Diesel, 6.5 gal (24.6 L) external fuel fill 4-point certified system with retractable seat belts

1550 Intellitacii HD 4X4 📥 👌 🞎 🖳

The XRT1550 Intellitach utility vehicle is unlike anything you've seen before. The world-class feature set of the XRT1550 is combined with the revolutionary IntelliTach™ tool system, allowing it to handle the workload of four similar utility vehicles in a fraction of the time and cost. The IntelliTach is the industry's only fully hydraulic, quick-changing tool system. Consider adding the optional plow, bucket and forklift to get the most out of your workday.

> 20 hp (15 kW) 719cc, liquid-cooled Kubota 3600 rpm per SAE J1995 4x4. IntelliTrak™ Full-time Automatic 12-volt, 500 cca

Ackerman geometry — Self-adjusting rack and pinion Independent double A-arms with coil-over shocks Heavy-duty, exclusive 4-link 4-wheel hydraulic disc

Rustproof, automotive-style aluminum box frame Standard Mud (MT) 25 x 11 - 12 in (635 x 279 - 305 mm) Optional All-terrain (AT) 25 x 10.5 – 12 in (635 x 267 – 305 mm) Fuel/hour gauge, low oil and coolant high temperature warning lights

> 136 x 58 x 79 in (345 x 147 x 200 cm) 82 in (207 cm) 7 in (19 cm) Front 48 in (123 cm) / Rear 49 in (124 cm) 1800 lb (815 kg) Up to 25 mph (40 kph) 48 x 50 x 11 in (122 x 127 x 28 cm) 800 lb (363 kg) 1200 lb (544 kg)

Diesel, 6.5 gal (24.6 L) external fuel fill 4-point certified system with retractable seat belts YES (Attachments are optional)

HD 4X4 A G

From the desert to rough, mountainous terrain, the XRT1550 SE remains the ultimate four-passenger, shift-on-the-fly 4x4. And there's no need to reconfigure or compromise the vehicle to fit passengers. Two forward-facing rows of seats offer unbelievable comfort, regardless of the environment.

• Carry whatever you need to—up to 800 lb (363 kg)—inside its 15.3 ft³ (0.4 m^3) cargo box.

20.1 hp (15 kW) 675cc air-cooled Kawasaki 3400 per SAE J1349 4x4. IntelliTrak™ Full-time Automatic

12-volt, 500 cca Ackerman geometry — Self-adjusting rack and pinion Independent double A-arms with coil-over shocks Heavy-duty, exclusive 4-link

4-wheel hydraulic disc Rustproof, automotive-style aluminum box frame

Standard Mud (MT) 25 x 11 – 12 in (635 x 279 – 305 mm) Optional All-terrain (AT) 25 x 10.5 – 12 in (635 x 267 – 305 mm) Fuel/hour gauge, low oil warning light

> 154 x 59 x 80 in (391 x 149 x 204 cm) 114 in (290 cm) 8 in (21 cm) Front and Rear 49 in (124 cm) 1630 lb (739 kg)

Up to 25 mph (40 kph) 48 x 50 x 11 in (122 x 127 x 28 cm) 800 lb (363 kg) 1600 lb (725.5 kg)

Gasoline, 6.5 gal (24.6 L) external fuel fill 4-point certified system with retractable seat belts HD 4X4 🛦 👌

• All 4 passengers can buckle in and ride confidently knowing the XRT

1550 SE's 4-point Roll Over Protection System provides added safety. • Ride all day across miles of unpredictable terrain without worry, thanks

to its dependable 675cc Kawasaki or 719cc Kubota powertrain and largest-in-class 6.5 gallon (24.6 Liter) fuel tank.

> 20 hp (15 kW) 719cc, liquid-cooled Kubota 3600 rpm per SAE J1995 4x4. IntelliTrak™ Full-time Automatic 12-volt, 500 cca

Ackerman geometry — Self-adjusting rack and pinion Independent double A-arms with coil-over shocks Heavy-duty, exclusive 4-link 4-wheel hydraulic disc

Rustproof, automotive-style aluminum box frame Standard Mud (MT) 25 x 11 - 12 in (635 x 279 - 305 mm) Optional All-terrain (AT) 25 x 10.5 – 12 in (635 x 267 – 305 mm) Fuel/hour gauge, low oil and coolant high temperature warning light

154 x 59 x 80 in (391 x 149 x 204 cm) 114 in (290 cm) 8 in (21 cm) Front and Rear 49 in (124 cm) 1734 lb (786 kg)

Up to 25 mph (40 kph) 48 x 50 x 11 in (122 x 127 x 28 cm) 800 lb (363 kg)

1600 lb (725.5 kg)

Diesel, 6.5 gal (24.6 L) external fuel fill 4-point certified system with retractable seat belts





Compare our fourteen XRT models. Whether you need a vehicle for light- or heavy-duty use, 2-wheel or 4-wheel drive, improved surface or any terrain...XRT utility vehicles exceed your expectations.

